# City of Hutchinson 2025 Budget and Levy

#### PREPARED BY THE CITY OF HUTCHINSON FINANCE DEPARTMENT

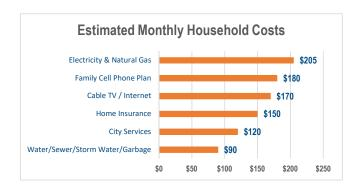


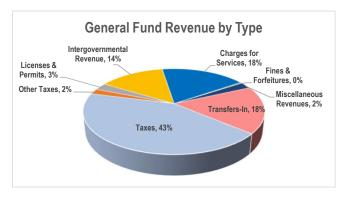
## 2025 Budget Fast Facts

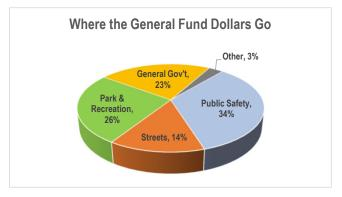
- Median value home of \$275,000 will pay approximately \$1,441 in City property taxes, an increase of \$164 from 2024.
- The City of Hutchinson's taxes comprise 37.5% of a homeowner's total property tax bill (2024 data).
- Approximately 29 cents of every \$1 in city property taxes is paid by commercial and industrial properties.
- Hutchinson's city tax rate is ranked 2nd lowest in McLeod County and 10th in our regional center comparisons.
- Approximately 43% of the General fund operations are funded by property tax dollars.
- The Liquor store transfers profits of \$550,000 to the General fund each year while the Creekside transfer is \$120,000. Without these transfers, the median valued home would pay an additional \$103 of city property taxes in 2025.

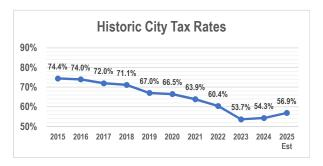
### **Monthly Cost Comparison**

The 2025 estimated property tax cost of city services (public safety, street maintenance, parks & recreation, general government and debt service for roadway and facility improvements) for the median valued home (\$275,000) is \$120 per month. The graphic compares that cost to the estimated common average monthly household costs.









### **City Property Taxes in McLeod County**

Total city property taxes in 2024 on a \$250,000 valued home

J 1 1 J	* /		
City	City Tax Rate	City Tax Bill	
Biscay	47.50%	\$1,118	
Hutchinson	54.32%	\$1,278	
Glencoe	61.64%	\$1,450	
Plato	64.38%	\$1,515	
Winsted	66.02%	\$1,553	
Lester Prairie	67.40%	\$1,586	
Silver Lake	88.68%	\$2,087	
Brownton	109.99%	\$2,588	
Stewart	129.25%	\$3,041	

Regional Center 2024 City Tax Rates			
Rank	City	City Tax Rate	
1	Cloquet	29.07%	
2	Alexandria	35.94%	
3	Winona	42.64%	
4	Bemidji	44.12%	
5	Austin	45.88%	
6	Faribault	46.73%	
7	Brainerd	53.71%	
8	Willmar	54.02%	
9	Albert Lea	54.03%	
10	Hutchinson	54.32%	
11	Fergus Falls	54.32%	
12	Worthington	55.16%	
13	Fairmont	56.57%	
14	Owatonna	57.62%	
15	Northfield	62.16%	
16	Marshall	62.78%	
17	Red Wing	67.19%	
18	New Ulm	68.54%	
19	Hibbing	77.54%	